# XTREME SOLUTIONS

# BETRUSS

be anything.

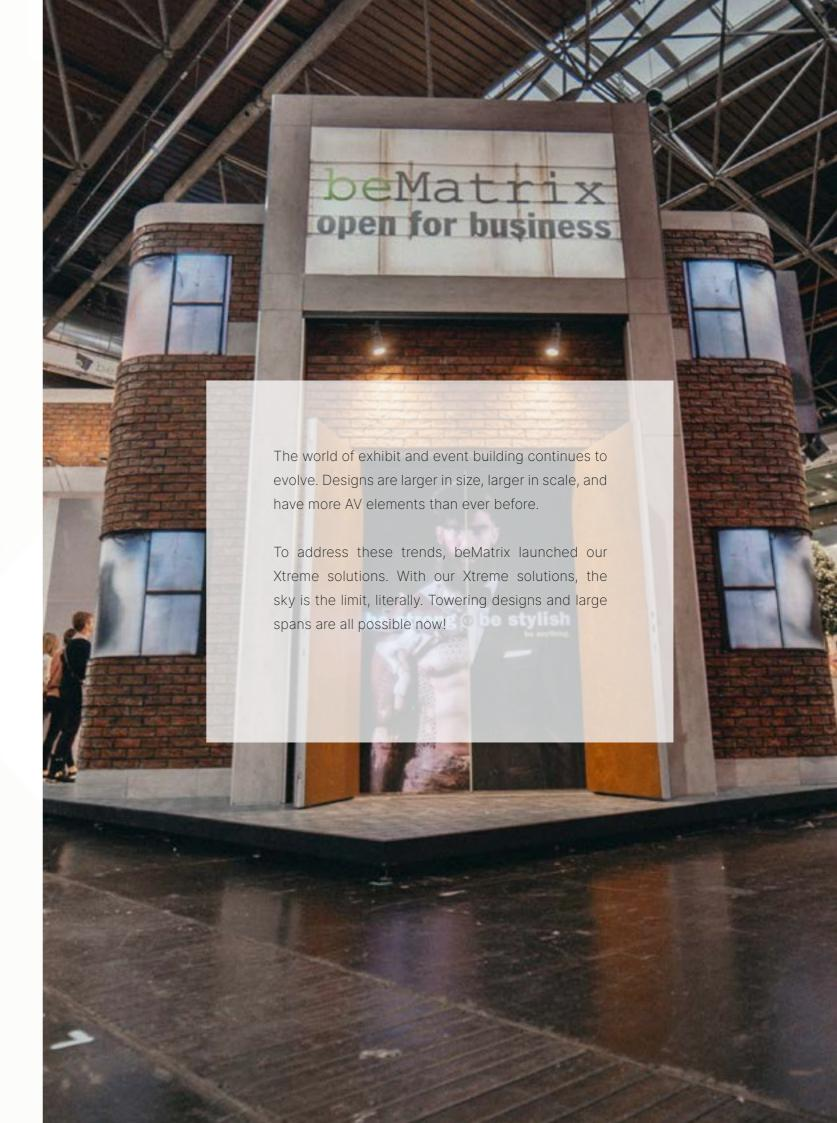
ΕN





# beTruss

Patented design	
o310, beMatrix DNA	
Structure	
The body	
The skin	1
The add-ons	1
Target load tables	1
o310 square, direction 1	1
o310 square, direction 2	1
o310 frame	1
nspiration	2
The 8 beMatrix principles	2





# Patented design


# b310, beMatrix DNA

beTruss allows you to build **designs of any size**, no matter how big, with one single (exhibit and event building) system. No more worrying over mounting points! From now on, you can erect your load bearing design with ease and in no time at all.

As with the rest of our b62 frame system, all dimensions of beTruss are based on 62mm matrix. This means your existing beMatrix frames can be easily used with beTruss, and connected with our specially designed load bearing connector.

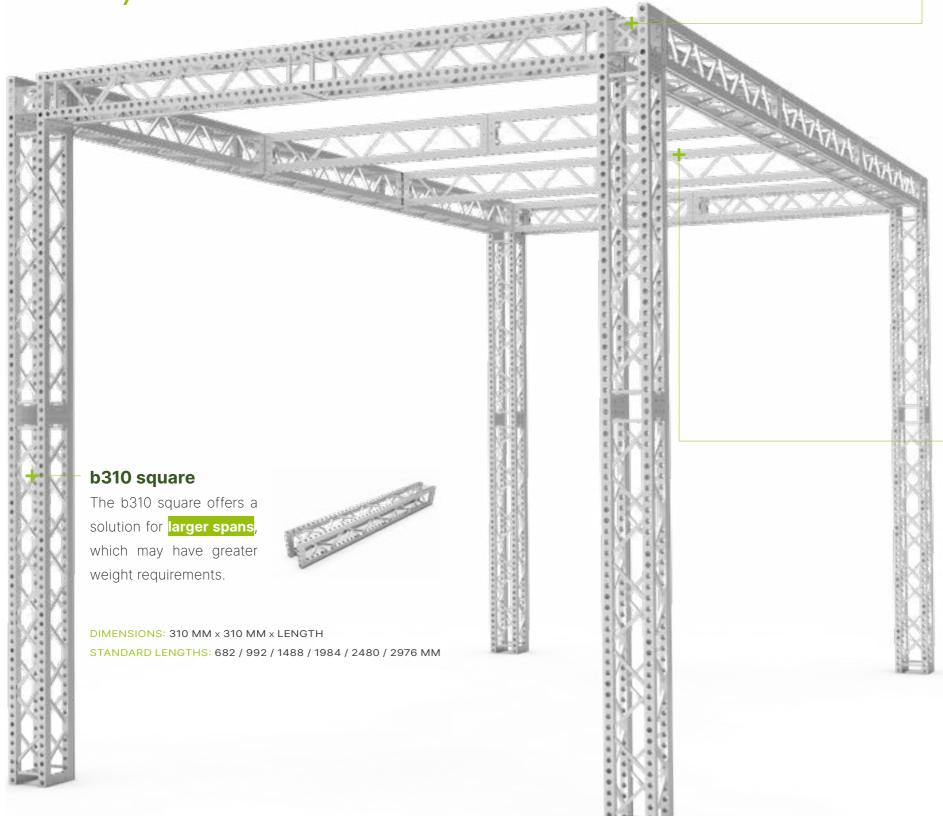
beTruss has the same modular beMatrix DNA and all its benefits:

- 62 mm dimensions and D30 holes, enabling a perfect integration with the existing beMatrix range (frames, LEDskin®, lightboxes, etc).
- Both panels and textile can be attached to the b310 range, allowing the entire design to get the same finish.
- Faster and easier build-up.



# Structure

# The body



# b310 corner piece

Corners and cross connections are made using the b310 corner piece. The connection to the corner piece is made by two **toolless connectors** for large or small holes.











b310 180° connector

b310 90° connector

#### b310 frame

The b310 frame is designed to provide necessary bearing capacity to your design, while remaining within 62 × 62 matrix of the beMatrix system.



DIMENSIONS: 62 MM x 310 MM x LENGTH

STANDARD LENGTHS: 682 / 992 / 1488 / 1984 / 2480 / 2976 MM





b310 180° connector with automatic locking system

# The skin

#### **LEDskin®**

beTruss is compatible with the full beMatrix range. This includes LEDskin® which can be perfectly integrated into the structure




# Panel

The b310 range can be finished with hard panel infills.



# **Seamless textile**

For a seamless result, you can cover the sides with textile.



The b310 square & b310 corner piece can be fully finished with panels and textile by using the perfect cover on 2 of the 4 sides.




# The add-ons

# Baseplate

Baseplates are available to add additional stability to the structure.




901 28 0706






901 28 0707




# Hanging bracket

Suspension tool to hang the b310 square if necessary.

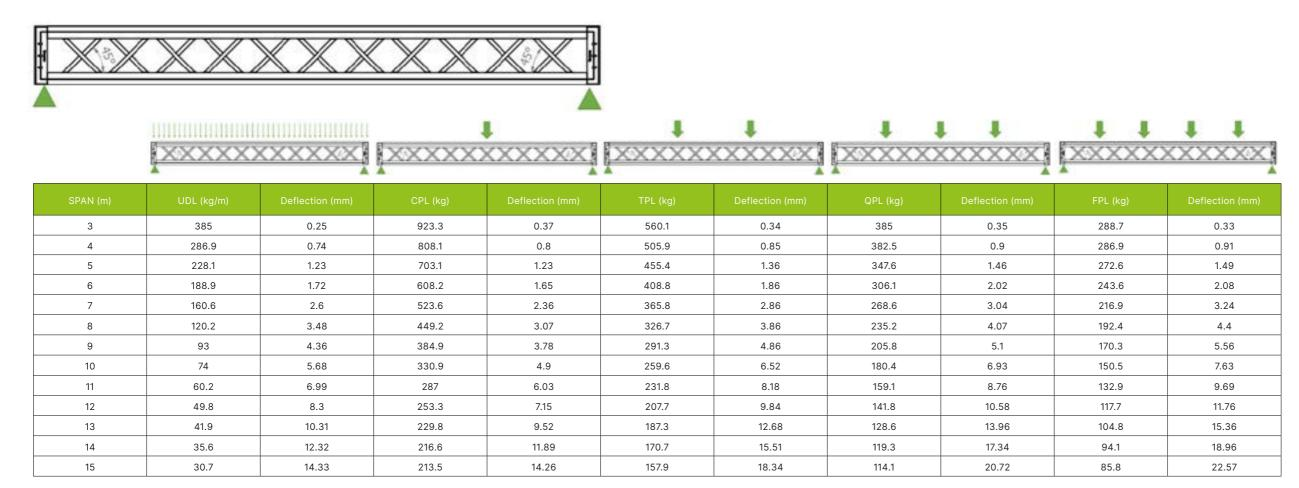






# Target load tables

# b310 square, direction 1

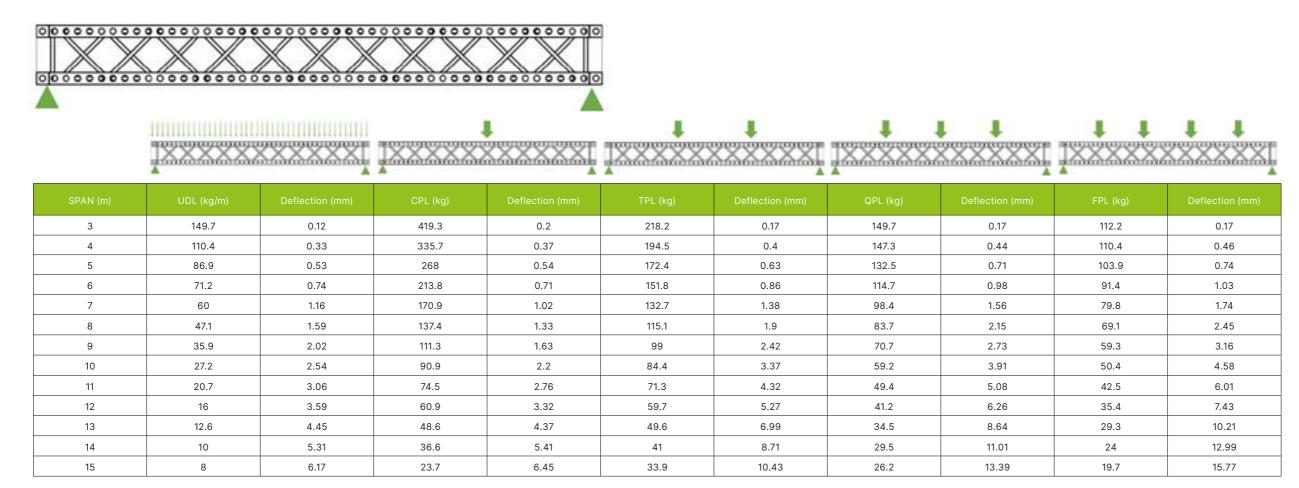


#### Excluding frequent use factor (0.85)

UDL: Uniform distributed load / CPL: Center point load / TPL: Triple point load / QPL: Quarter point load / FPL: Fifth point load

- Loading table only valid for static loads
- Loading table only valid for single spans with support at both ends
- The self-weight of the truss is already taken into account
- Loading table is calculated according and in compliance with the European standard (Eurocode EN1990)
- Loading table excluding frequent use factor
- Truss spans can be assembled from different truss lengths
- Loading table & deflections are based on good assembled and aligned connectors
- All static systems other than single spans need an individual structural calculation. Please contact a structural engineer or beMatrix® for assistance.

# b310 square, direction 2




#### Excluding frequent use factor (0.85)

UDL: Uniform distributed load / CPL: Center point load / TPL: Triple point load / QPL: Quarter point load / FPL: Fifth point load

- Loading table only valid for static loads
- Loading table only valid for single spans with support at both ends
- The self-weight of the truss is already taken into account
- Loading table is calculated according and in compliance with the European standard (Eurocode EN1990)
- Loading table excluding frequent use factor
- Truss spans can be assembled from different truss lengths
- Loading table & deflections are based on good assembled and aligned connectors
- All static systems other than single spans need an individual structural calculation. Please contact a structural engineer or beMatrix® for assistance.

# b310 frame

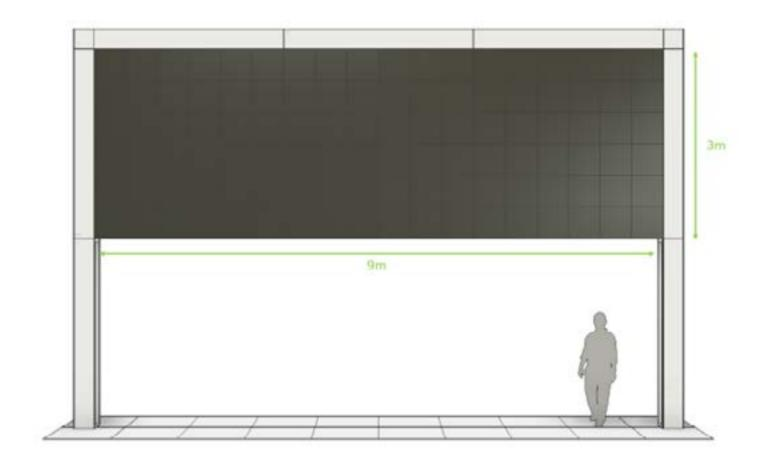


span (m)	UDL (kg/m)	deflection (mm)	cpl (kg)	deflection (mm)
1	716.7	0.5	716.7	1
2	356.8	1.2	453.7	1.5
3	138.3	1.8	245.8	1.9
4	70.5	2.9	159.2	2.9
5	41.7	4.1	113.6	3.8
6	27.2	5.2	86.2	4.8
7	19	7.2	68.3	6.4
8	13.9	9.2	55.8	8.1
9	10.5	11.2	46.7	9.8
10	8.2	14.8	39.8	12.9
11	6.6	18.4	34.6	15.9
12	5.4	22	30.3	19

# Example

beTruss lets you build with less deflection!


An example: 9 M Span with max UDL = 5 MM



#### UDL: Uniform distributed load / CPL: Center point load

- Loading table only valid for static loads
- Loading table only valid for single spans with support at both ends
- The self-weight of the truss is already taken into account
- Loading table is calculated according and in compliance with the European standard (Eurocode EN1990)
- Loading table excluding frequent use factor
- Truss spans can be assembled from different truss lengths
- Loading table & deflections are based on good assembled and aligned connectors
- All static systems other than single spans need an individual structural calculation. Please contact a structural engineer or beMatrix® for assistance.

# Inspiration







# The 8 beMatrix principles



# **Quality guaranteed**

All beMatrix frames are manufactured inhouse, so we are in control of every step of the production process. Continuous optimization and innovation initiatives ensure the system always complies with the market's demands.

#### Freedom to design

A design built with beMatrix combines the benefits of a modular system with the possibilities of a made-to-measure solutions. Almost any shape, contour and construction is possible and can easily be created. One single frame allows you to create all different kinds of design concepts.



#### **Fast**

Assembly and disassembly of the beMatrix system takes hardly any time. Its lightweight, simplicity and tool free assembly save loads of time, leaving you space to focus on the finishing details of your design.

# Long life cycle

The system is extremely sturdy, making it endlessly reusable. Wear and tear won't shorten its life cycle, since the frame is not visible to the eye once the entire design is set up.



## **Top finishing**

The beMatrix system comes with a large range of tools and accessories to finish your exhibit or event exactly the way you want. With infills, you can even hide the entire frame system so it becomes invisible to the eye. Thanks to our 'seamless' concept, not one seam will be noticeable.

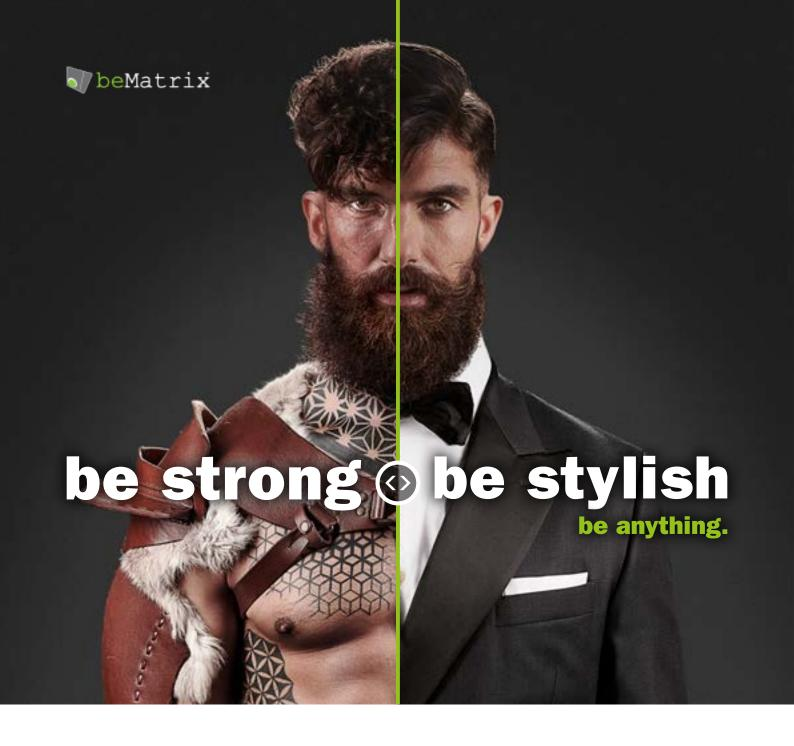
#### Lightweight

The aluminum frame system is lightweight, ergonomic and eco-friendly. With our system, your transportation costs and CO2 emissions remain low.



# **Ecologically sound**

Because of its low weight, long life cycle and modular character, the beMatrix frame system is the eco-friendliest system today. Moreover, it is made out of untreated aluminum and is 100% recyclable and reusable without any quality losses.



#### Come say hi

beMatrix USA 4476 Park Drive Norcross, GA 30093

#### get in touch

770 225 0552 info@beMatrix.us

#### or boost your inspiration

www.beMatrix.us socials @beMatrix

f **y** in **© □**