iZi-RANGE FURNITURE

be anything.






EN

Furniture

iZi-bar	6
Body	6
Skin	8
Modular iZi-elements	10
Endless combinations	14
Accessories	16
iZi-tables	18
A minimalist look that's easy to personalize	18
iZi-tablet holder	24
A timeless display	24
Signage	
Lightscreen	29
Small, medium and large	29
The 8 beMatrix principles	32









iZi-bar

Body

The iZi-bar is a stylish and lightweight counter used as a reception desk, bar or cupboard. Each iZi-bar comes with shelves, removable doors, a combination lock and adjustable leveling feet. Meet your client's needs by customizing your iZi-bar using hard panel or textile infills.

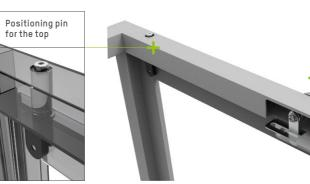
Doors

The **iZi-bar** comes standard with easily removable doors and a combination lock. The combination lock helps insure everything is safely stored and the removable doors mean you can integrate a mini-fridge or other appliances.



Combination lock

A handy combination lock assures everything can be put away safely. No more stressing over losing lock keys.



Shelves

The flooring and shelf are part of the standard package. Both are removable and the shelf is adjustable in height.

Feet

The 4 leveling feet, are all individually adjustable letting you stabilize the iZi-bar on uneven floors.



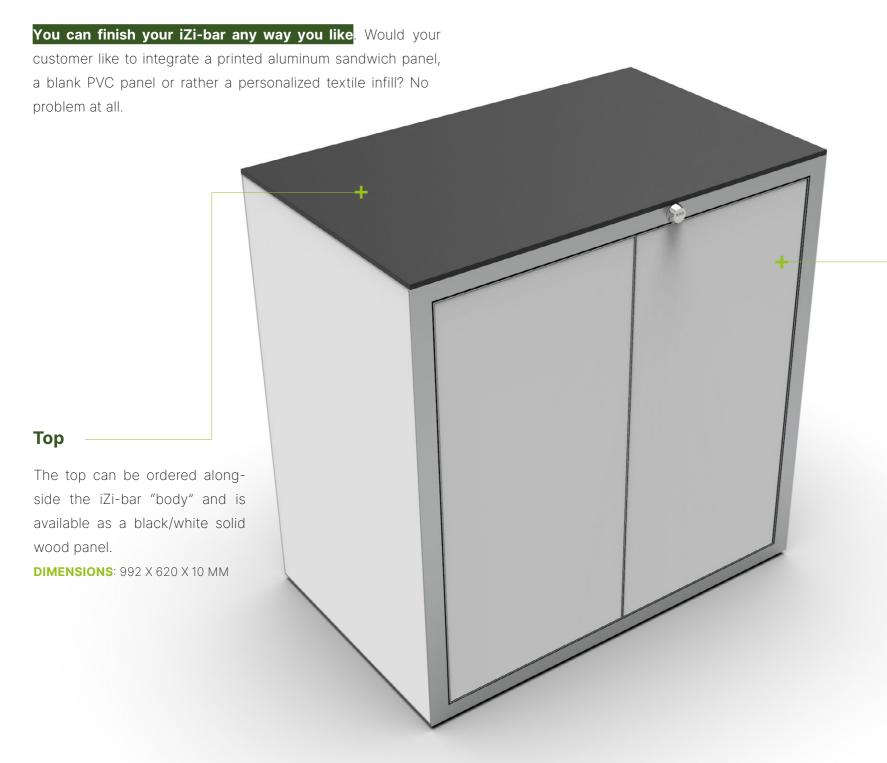


Combination lock

STANDARD FINISH: RAL 9006 TEC
AVAILABLE ON DEMAND IN ALL RAL COLORS
ACCESSORIES: 2 SHELVES, ADJUSTABLE FEET AND
REMOVABLE DOORS WITH LOCK.

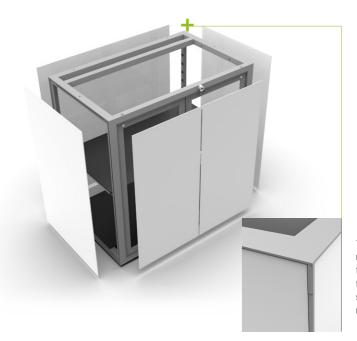
DIMENSIONS: 992 X 620 X 992 MM

Skin



Panel


Want an an aluminum infill or PVC panel with a printed design? Prefer to leave it blank? The choice is yours.



Thanks to the miter joint on both front corners of the iZi bar, the sides of the panels remain invisible.

Seamless textile

Cover 3 sides of the iZi bar with a single piece of textile infill for a seamless result. Want to combine iZi bars? This principle can also be applied to several iZi-bars that are joined together.



Modular iZi-elements

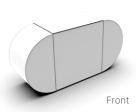
The iZi-range is based on the same DNA as the beMatrix frame system. Modularity and flexibility are pivotal. Add additional modular elements to change the iZi-bar into different structures in no time at all.

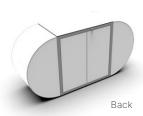
Barfly


Add one or two **barfly** elements to the iZi-bar for a dynamic look. A nice finishing touch without a lot of effort!

DIMENSIONS: 992 X 620 - R 496 **STANDARD FINISH**: RAL 9006 TEC









iZi-bar Corner

Add an **iZi-bar Corner** to elongate your bar or create that perfect corner look!

DIMENSIONS: 620 X 620 X 992 MM **STANDARD FINISH**: RAL 9006 TEC





The iZi-bar Corner can also be used as a stand-alone display.


iZi-bar Elevation

Why not turn the iZi-bar into an out-of-view piece of furniture? Thanks to the **iZi-bar Elevation**, now you can! The iZi bar elevation is a handy add-on that is also available in a corner option to match the iZi-bar Corner. What a great way to give the look of iZi-bar a total overhaul!


DIMENSIONS ELEVATION: 248 X 992 MM

DIMENSIONS CORNER ELEVATION: 620 X 620 X 248 MM

STANDARD FINISH: RAL 9006 TEC







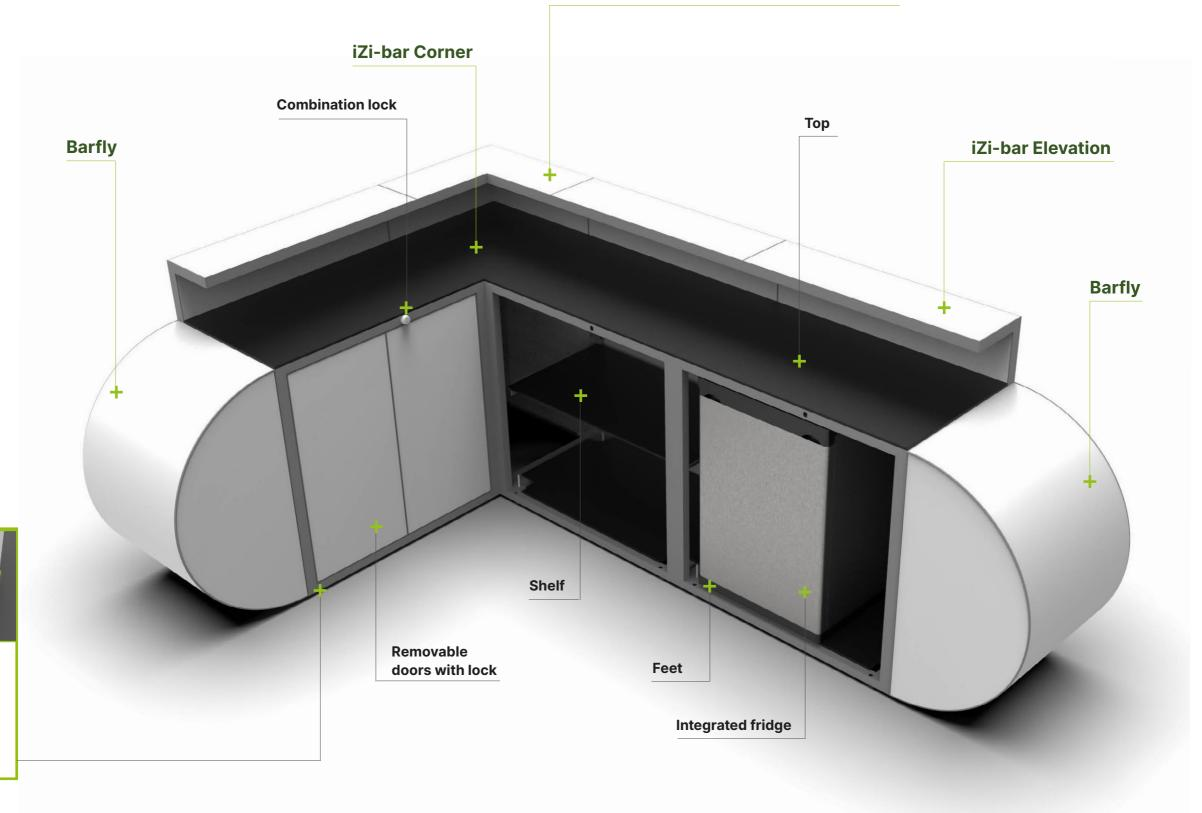






Endless combinations

iZi-bar Corner Elevation




Tip: why not install

an indirect light strip around the bar for that floating effect

Accessories

f31 - b62 connector

This connector allows you to easily connect your b62 frames to the iZi-bar opening up more options to create totally different kinds of furniture or displays.






f31 - b42 connector

The f31-b42 connector enables you to easily connect any special shape in the b42 range to the iZi-bar.





Universal f31 connector

Using our universal connectors, you can add several elements to the iZi-bar, such as a lightbox or bar element. A fantastic way to customize your bar!






iZi-range connector

This connector can be used to connect multiple iZi elements (iZi-bars, iZi-bar elements) simply and easily.





PRODUCT	APPLICATION	ID	DESCRIPTION	DIMENSIONS	FINISH
		420 003 0992	iZi-bar	992 × 620 x	RAL 9006 TEC
		420 003 0332	121 501	992 MM	Customizable RAL color
M		420 004 01	iZi-bar Corner	620 × 620 x	RAL 9006 TEC
		120 00 1 01	izi bai comei	992 MM	Customizable RAL color
		420 004 02	iZi-bar	L 992 MM	RAL 9006 TEC
		420 004 02	Elevation	E GGZ IVIIVI	Customizable RAL color
		420 004 03	iZi-bar Corner	248 X 620 X	RAL 9006 TEC
		420 004 03	Elevation	248 MM	Customizable RAL color
	OF TO	420 004 04	Barfly	992 X 620 MM	RAL 9006 TEC
	A so	420 004 04	module	R 0496	Customizable RAL color
		420 3703 001	f31 - b62° connector Galva		kit with 4 connectors
6666	5 6	420 3703 002	f31 - b42 connector Galva		kit with 4 connectors
The state of		420 3703 003	f31 Universal connector Galva		kit with 4 connectors
		420 7000 001	iZi-range connector set		kit with 4 connectors
-		420 308 001 01	HPL panel 10MM for izi-bar		Matte White
		420 308 001 02	HPL panel 10MM for izi-bar		Matte Black
, in	\Diamond	420 308 001 03	HPL panel 10MM for izi-bar corner		Matte White
- Hit	♦	420 308 001 04	HPL panel 10MM for izi-bar corner		Matte Black

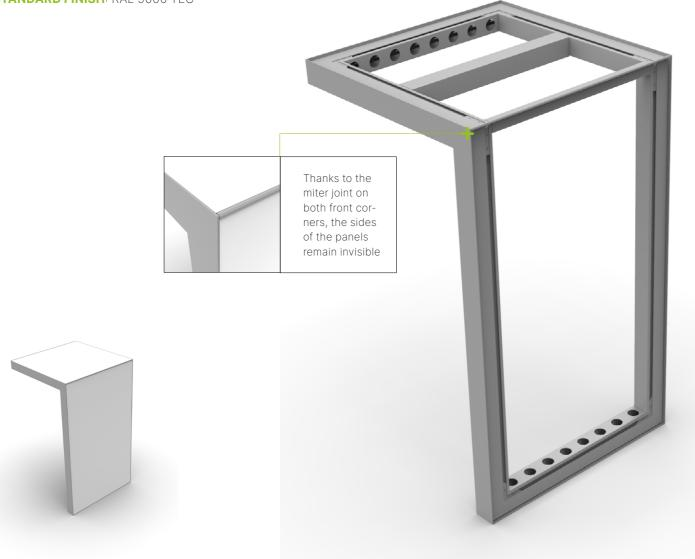
iZi-tables

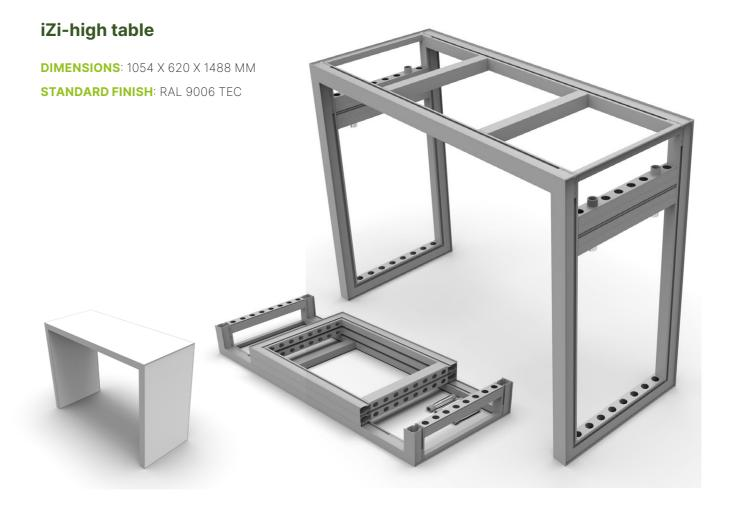
A minimalist look that's easy to personalize

Apart from the iZi-bar, beMatrix also offers a range of **iZi-tables**: **ready-made tables or columns that can be covered with all kinds of infills** to match the set-up or function of your design.

iZi-wall table

DIMENSIONS: 620 X 620 X 1054 MM **STANDARD FINISH**: RAL 9006 TEC





iZi-column

DIMENSIONS SMALL COLUMN: 496 X 496 MM


DIMENSIONS SMALL COLUMN: 496 X 992 X 496 MM

STANDARD FINISH: RAL 9006 TEC

PRODUCT	APPLICATION	ID	DESCRIPTION	DIMENSIONS	FINISH
		422 001 0620	0 iZi-wall table	620 × 620 x 1054 MM	RAL 9006 TEC
		122 001 0020	121 Wall table		Customizable RAL color
		422 002 1984	iZi-high table	1054 × 620 x 1488 MM	RAL 9006 TEC
		422 002 1004	121 High table		Customizable RAL color
		422.001.01	i7i-column Small	496 × 496 x	RAL 9006 TEC
		423 001 01	izi-column Small	496 MM	Customizable RAL color
		400.004.05		496 X 992 X	RAL 9006 TEC
	423 001 02 iZi-column Large 496 MM	496 MM	Customizable RAL color		









iZi-tablet holder

A timeless display

Not only does the iZi-tablet holder stand out because of its minimalist look, it also provides space for cables and security accessories thanks to its savvy design. The back is covered by a foam protector that keeps your tablet firmly in place. The iZi-tablet holder immediately adds allure to any design.

DIMENSIONS: 240 X 1155 X 362 MM **STANDARD FINISH**: RAL 9006 TEC



Foam protection




Tip: The plate with screw holes at the base of the display makes it possible to secure the iZi-tabllet holder onto a raised floor.



Infill

Give your iZi-tablet holder any look you'd like. Does your client need printed dibond or a plain forex panel? Anything is possible!

PRODUCT	APPLICATION	ID	DESCRIPTION	DIMENSIONS	FINISH
7		425 001 01 iZi-t	iZi-tablet holder 240 × 1155 x 362 MM	240 × 1155 x	RAL 9006 TEC
				Customizable RAL color	









Lightscreen

Small, medium and large

There is no end to the creative ways in which you can use our lightboxes. From a perfectly aligned lightbox and frame for a flawless minimalist look, to a unique combination of lightboxes in all shapes and sizes, for a fabulous eye-catching 3D effect. **Easily mount the sideLED lightboxes onto the beMatrix frame system** using large holes, or just use them as a free-standing item. The lightscreens are available in stock, but custom options are available on request.

PRODUCT	APPLICATION	ID	DESCRIPTION	DIMENSIONS	FINISH
		431 0496 2480	6 2480 Lightscreen 496 × 2480 MM	496 × 2480 MM	RAL 9006 TEC
Ŋ	L	401 0400 2400		400 W 2400 WIW	Customizable RAL color
		431 0992 2480	Lightscreen 992 × 2480 M		RAL 9006 TEC
				992 × 2480 MM	Customizable RAL color
		431 1984 2480	Lightscreen Large	1984 × 2480 MM	RAL 9006 TEC
					Customizable RAL color


















The 8 beMatrix principles



Quality guaranteed

All beMatrix frames are manufactured in-house, so we are in control of every step in the production process. Continuous optimization and innovation initiatives ensure the system always meets the market's demands.

Freedom to design

beMatrix combines the benefits of a modular system with the possibilities of a custom solution. Almost any shape, contour or design is conceivable and can easily be created. One single frame allows you to create many different kinds of design concepts.



Fast

Assembly and disassembly of the beMatrix system is quick and easy. Its light-weight, simplicity and tool free assembly save loads of time, leaving you free to focus on the finishing details of your booth.

Long life cycle

The system is extremely sturdy, making it endlessly reusable. Wear and tear won't shorten its lifespan, since the frame is not visible to the eye once the entire design is set up and infills are added.



Finishing options

The beMatrix system comes with a large range of tools and accessories to help you finish your booth exactly the way you envisioned. With hard panel or textile infills, you can even hide the entire frame system so it becomes invisible to the eye.

Lightweight

The aluminum frame system is lightweight making it ergonomic and eco-friendly. This lightweight design makes it easy for the exhibit or event builder to move frames and keep CO2 emissions low during shipping or transport.



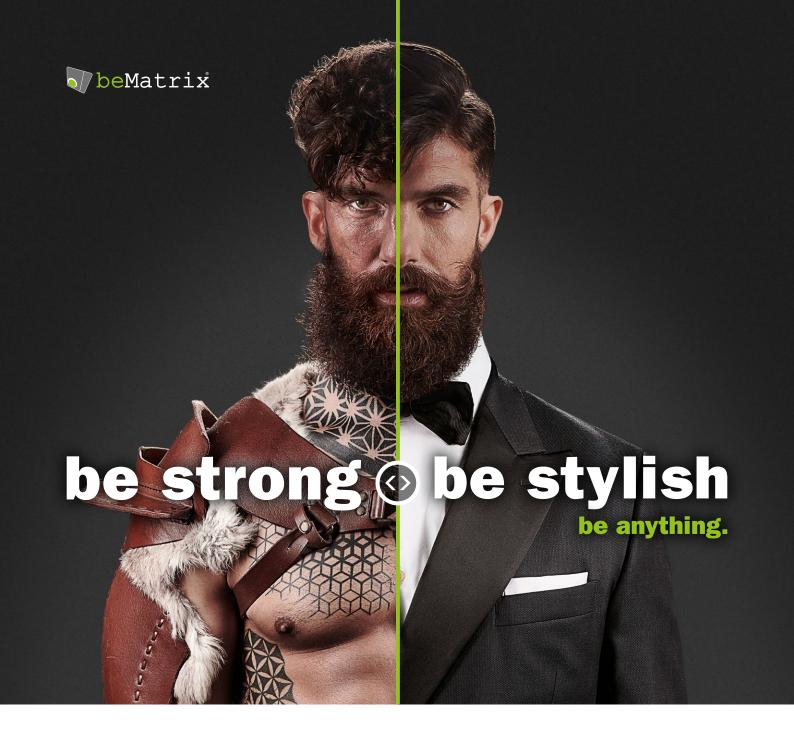
Ecologically sustainable

Because of its low weight, long life cycle and modular character, the beMatrix frame system is the most eco-friendly system on the market today. Moreover, it is made out of untreated aluminum, making it 100% recyclable and reusable without any loss in quality.

International network

The bePartner network brings together real ambassadors of the beMatrix frame system, each with their own expertise. bePartners are vetted annually giving you peace of mind.





Come say hi

beMatrix USA 4476 Park Drive Norcross, GA 30093

get in touch

770 225 0552 info@beMatrix.us

or boost your inspiration

www.beMatrix.us socials @beMatrix

f **y** in **© □**